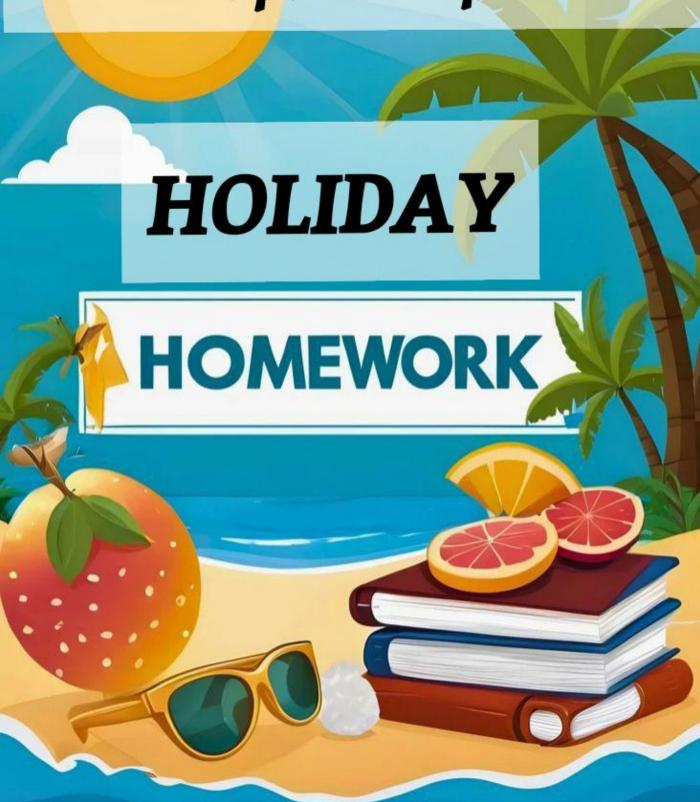
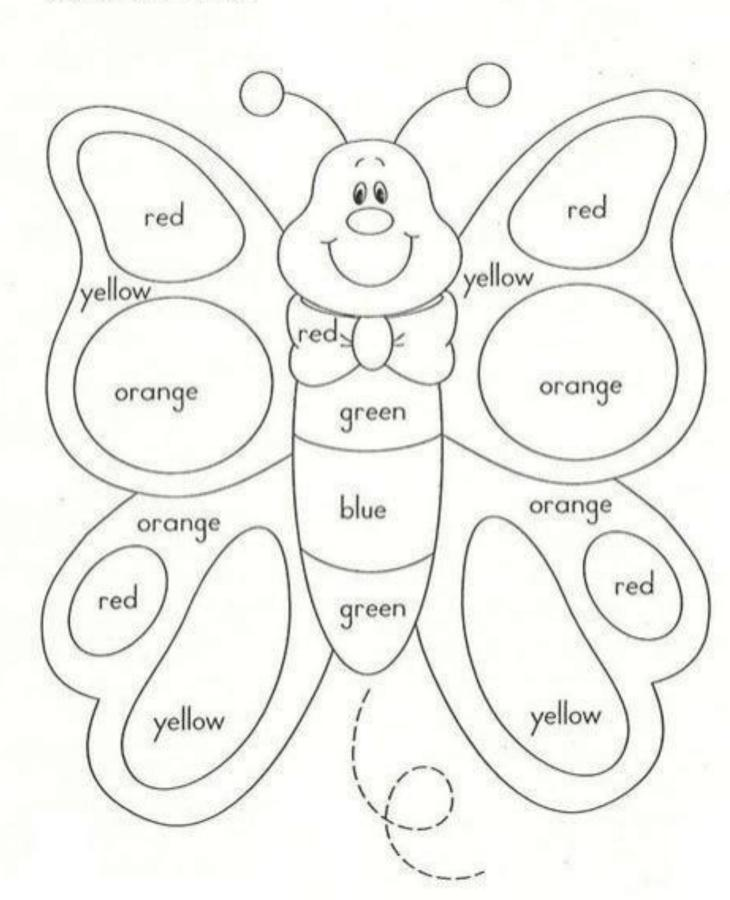
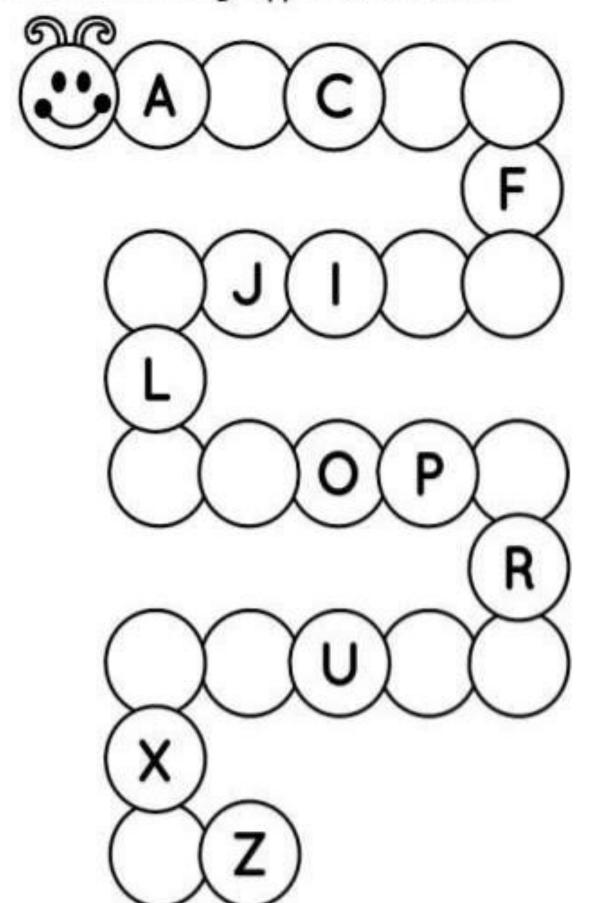
# India International School, Sitapura Jaipur



#### Color the butterfly.



Fill in the Missing Uppercase Letters




#### Cursive Alphabet

Trace the dotted letters and write them in the empty boxes below.


	8			100			V
	k						
8	t	M		w	sc sc	y y	3

## **Beginning Sound**

Directions: Color the beginning sound of the word.



### Write the First Letter of Pictures



## Missing Vowel 🔊

Write the correct shot vowel to complete each word.

SCHOOL BUS


#### Vowels - a, e, i, o, u

Write the vowel sound that matches the pictures.

b_g	r_t
bx	hn
p_g	cr
g	nt
b_n	d_g

# DIFFERENT

Circle the different objects from the rest.



https://eduaakar.blogspot.com

Write the Middle number.

## Number As Words

**Trace the Number Words** 


	One	one	one
2		100	<b>-</b> W0
3			
4	Four	four	four
5	Tive	Tive	five
6	Six	SiX	SiX
7	Seven	seven	seven
8		eight	eight
q		nine	nine
10			ten

### <u>चार अक्षर वाले शब्दों का अभ्यास करो</u>

### चित्र देखकर सही शब्द पहचानें व लिखें -

			TODO TO
TATA	\$	***	
			<b>(3)</b>
		-	
मगर	कमल	भवन	बटन
सड़क	मटर	नमक	शहद
कटहल	बरगद	अजगर	दमकल
अदरक	कसरत	बरतन	अचकन

## Colour the picture



Two pencils are red.

Two pencils are purple.

One is blue.

The pencil cup is red and yellow.

One is green.

Maths- Do pageno. - 22 to 26,28 and 29 in Workbook Hindi- 3 steps Hindi workbook -Pg -8 Workbook -Reading page number-15,16,17,19Do work in page number-20